

FTIR600 - Systems for IR Microscopy and Spectroscopy

FT-IR is an increasingly popular method of sample analysis. With today's highly sophisticated instruments combining research quality optical features such as DIC and Phase contrast with IR micro analysis, the FT-IR microscopes are some of the most powerful research tools available. The research possibilities are dramatically increased, by adding a precision heating and freezing stage.

Features and Benefits

The FTIR600 stage can be mounted horizontally for IR microscopy applications and vertically for cabinet type IR spectroscopy.

The silver block has a tapered hole to allow maximum transmittance of IR without interference. The angle of admittance from the condenser is 85° and that of the objective is 116°.

Temperature range is -196°C to 600°C with heating rates up to 150°C per minute.

A wide variety of window materials are available (see Windows section on Page 4), covering far IR down through visible to the UV region of the spectrum if required.



The FTIR600 heating and freezing stage

Temperature Range -196 to 600°C

System Options

FTIR600 Horizontal

This stage can be used with either the standalone T95-LinkPad system controller with ergonomic LCD touch screen control or the T95-LinkSys computer interface controller which includes the Linksys 32X system control software. (T95 LinkPad also has RS232 connectivity for LinkSys 32 Software) See T95 controller brochure for more details.

FTIR600 Vertical

This stage can also be used with either T95 controller. This stage is designed for horizontal IR beam spectrometers and incorporates a vertical sample holder and detachable base-plate for either free-standing, or attachment to a bracket, in the spectrometer chamber. The central aperture through the heating block can be supplied in the range 1.3 to 5mm to optimise intensity without compromising thermal performance.



FTIR600 System with LNP95 cooling system

Cooling

The LNP95 cooling pump communicates with the T95 system controller and varies the pump speeds to give a precise flow of liquid nitrogen from the 2L Dewar (supplied), to enable linear cooling speeds from 0.01 to 100°C/min. The exhaust dry nitrogen is then recycled through the pumps and used to keep the tubing flexible and purge the sample chamber to eradicate condensation. (All fittings and Dewar are supplied with the pump).

Water Cooling

For working at temperatures above 300°C for prolonged periods then use the ECP water circulator pump to keep the stage body cool.



FTIR600 Vertical System for cabinet spectrometers



Specifications

- Temperature range -196°C to 600°C
- Fast heating rates up to 150°C/min
- Fast cooling rates up to 100°C/min
- Temperature stability <0.1°C
- 16mm XY sample manipulation
- Sample area 22mm diameter
- Gas tight chamber for atmospheric control
- Compatible with most IR systems.
- 100 Ohm platinum resistor sensor
- Light aperture: 3mm diameter for high accuracy control (* apertures up to 5mm diameter available)
- Silver heating block for high thermal conductivity
- Direct injection of the coolant into the silver block
- Range of IR transparent windows available (see Page 4)
- Objective lens working distance: 4.5mm
- Can also be used with all optical microscope techniques
- Water cooled stage body for high temperature work (>300°C)
- Suitable for Confocal, Laser Raman and X-Ray
- Stage body size: 137x92x22mm
 - * Please note that larger aperture sizes may increase temperature gradients across the sample



Optical Specifications

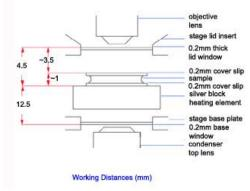
The FTIR600 Horizontal is designed to be used with an upright microscope, where the objective lens is above the sample.

When working with heating and freezing stages, it is necessary to use long working distance objective lenses. If viewing the sample using transmitted light you also require a long working distance condenser lens.

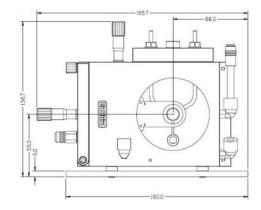
The objective lens is isolated from the sample by the stage lid window which is a fixed distance from the heating/cooling element. In the FTIR600 this distance is 4.5mm, as seen in the diagram opposite. We recommend that you use an objective lens with at least 4.5mm working distance.

The condenser lens is isolated from the sample by the stage base plate window and the thickness of the heating/cooling element. In the FTIR600 this distance is 12.5mm.

The FTIR600 Vertical is designed for horizontal beam instruments, cabinet spectrometers, and it is critical that the position of the central aperture in the heating block is aligned with the beam. See diagram opposite for the position of the aperture.



FTIR600 Horizontal — the diagram illustrates objective lens and condenser lens working distances.



FTIR 600 Vertical — the diagram illustrates the aperture centre for beam alignment

Attaching the FTIR600 to a Microscope


FTIR microscopes incorporate either a mechanical XY sample stage, or a motorized XY(Z) sample stage.

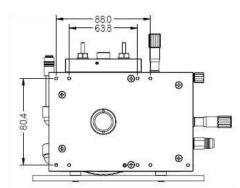
For mechanical XY stages Linkam manufactures a range of stage clamps to attach the FTIR600 stage to many different brands of microscope. The stage clamps are required to adjust the position of the hot-stage relative to the light path of the objective lens. Select the stage clamps you require from the Stage Clamps section on our website.

For motorized XY(Z) stages Linkam has a number of designs where the FTIR600 can fit directly in to the recess of the top plate of the stage. Please check with Linkam for compatibility (info@linkam.co.uk).

Attaching the FTIR600 to a bracket

The FTIR600 Vertical is supplied as standard with 8xM3 tapped holes for attachment to customise brackets.







Scientific Instruments

Windows

The FTIR 600 stages are supplied with zinc selenide windows as standard. However we can supply other windows on request.

Window Material		Transmission Range (Microns)	Properties			
Zinc Selenide (ZnSe)		0.5 to 20	Soluble in strong acids. Insoluble in water and most organic solvents. Good resistance to thermal and mechanical shock. Suitable for work in the temperature range –200 to 250°C			
Barium Fluoride (BaF ₂)		0.2 to 11	Low water solubility. Soluble in acids and NH ₄ Cl			
Sapphire (Al ₂ O ₃)		0.15 to 5	Very slightly soluble in acids and bases. High strength and hardness. IR use limited but extends well into UV range.			
Potassium Bromide (KBr)		0.3 to 25	Soluble in water and alcohol. Hygroscopic.			
Calcium Fluoride (CaF ₂)		0.15 to 8	Insoluble in water and resists most acids and bases. Soluble in NH ₄ salts.			
BARIUM FLUORIDE						
2682	W10B0.5	Barium Fluoride Sample Window 10mm diameter 0.5mm thick				
2684	W16B0.5	Barium Fluoride Sample Window 16mm diameter 0.5mm thick				
2686 W22B0.5 ZINC SELENIDE		Barium Fluoride Lid/base Window 22 diameter 0.5mm thick				
3833	W10Z 0.5	Zinc Selenide Sample Window 10mm diameter 0.5mm thick				
3834	W10Z 1.0	Zinc Selenide Sample Window 10mm diameter 1mm thick				
3828	W16Z 0.5	Zinc Selenide Sample Window 16mm diameter 0.5mm thick				
3832	W16Z 1.0	Zinc Selenide Sample Window 16mm diameter 1mm thick				
3827	W22Z 0.5	Zinc Selenide Lid/base Window 22mm diameter 0.5mm thick				
3820	W22Z 1.0	Zinc Selenide Lid/base Window 22mm diameter 1mm thick				
POTASSIUM E						
2678	W10K0.5	Potassium Bromide Sample Window 10mm diameter 0.5mm thick				
2672	W16K0.5	Potassium Bromide Sample Window 16mm diameter 0.5mm thick				
2674 SAPPHIRE	W22K1.0	Potassium Bromide Lic	d/base Window 22mm diameter 1mm thick			
9570	THMS/S	Stainless Steel Ring wi	ith 15mm diameter Floating Sapphire Window			
2691	W15TS	-	ire Window for THMS/S			
2697	W22S0.3	• • • • • • • • • • • • • • • • • • • •	ire window (0.3mm thick)			



What do you need for a complete Temperature Control Solution?

Select FTIR600 Stage Type

Either: FTIR600 Horizontal

Or: FTIR600 Vertical

Select Heating/Freezing block aperture size

3 to 5mm diameter

Select Stage Windows (lid, sample and base) for optimum IR transmission

(ZnSe, BaF₂, KBr, Sapphire, CaF₂). See Page 4

Select T95 controller

Either: T95 LinkPad (standalone, includes touch screen data input module)

Or.: T95 LinkSys (PC interface controller, includes LinkSys 32 Software)

Add Cooling Option to extend temperature range from Ambient to -196°C

LNP95 (includes 2L Dewar and siphon)

Add Stage Clamp to mount to microscope sub-stage

See website 'Optical Accessories'



Suggested Spare Parts

These spares are organised into convenient kits. Purchase a spares kit to avoid downtime with your stage and eliminate future shipping costs.

The FTIR 600 heating element is extremely durable if used carefully. However, it is made from pure silver which is a soft metal. It can be easily scratched, which will compromise the heat flow to the sample and reduce accuracy. The platinum temperature sensor is brittle and can be broken if cleaning is not carefully performed. We recommend a spare heating element to avoid downtime with your stage while element is being repaired.

The Precision Temperature Kit, is used to get extremely accurate temperatures. A highly conductive sapphire window is used with a special sample holder and covered with a pure silver lid to create a micro oven around the sample. This technique ensures the sample is heated on all sides and will yield the most accurate temperature control available.

Part No. Part Name Part Description

7518	FTIR600 Kit	Full Replacement Spares Kit
	WGI	Water/Gas Valve Insert x2
	WVC	Water/Gas Valve Connector x2
	SRR	Silicon Rings for Lid and Base (Set of 4)
	RI17	Stainless Steel Ring Set
	TCH	Tube Clip Holder (for Nitrogen de-fogging stage lid tube)
	ORTHMS	Set of O-Rings for FTIR600 Stage Body and Lid
	TUBE	3x6x150mm Clear PVC Tube
	WT	Window Tool (for unlocking lid insert and base locking ring)
	ACCE	Box of Glass for Windows / Sample: 22x0.17mm (x50); 16x0.17mm (x50); 22x0.3mm (x10)
	FTIR/CC	Crucible Carrier for Sample Loading
W16Z0	W16Z0.5	Zinc Selenide Sample Window 16mm diameter 0.5mm thick x2
	W16B0.5	Barium Fluoride Sample Window 16mm diameter 0.5mm thick x2
	W22B0.5	Barium Fluoride Lid/base Window 22 diameter 0.5mm thick x2
	W22Z0.5	Zinc Selenide Lid/base Window 22mm diameter 0.5mm thick x2



Suggested Spare Parts

Part No. Part Name Part Descript	tion
----------------------------------	------

7519 FTIR600 ZnSe Kit (0.5mm) Full Replacement ZnSe Spares Kit (0.5mm)

W16Z 0.5 Zinc Selenide Sample Window 16mm diameter 0.5mm thick x4

W22Z 0.5 Zinc Selenide Lid/base Window 22mm diameter 0.5mm thick x2

SRR Silicon Rings for Lid and Base (Set of 4)

Part No. Part Name Part Description

7520 FTIR600 ZnSe Kit (1.0mm) Full Replacement ZnSe Spares Kit (1.0mm)

W16Z 1.0 Zinc Selenide Sample Window 16mm diameter 1mm thick x4

W22Z 1.0 Zinc Selenide Lid/base Window 22mm diameter 1mm thick x2

SRR Silicon Rings for Lid and Base (Set of 4)

Part No. Part Name Part Description

7521 FTIR600
BaF₂ Kit Full Replacement BaF₂ Spares Kit

W16B Barium Fluoride Sample Window 16mm diameter 0.5mm thick x4

W22B Barium Fluoride Lid/base Window 22 diameter 0.5mm thick x2

SRR Silicon Rings for Lid and Base (Set of 4)



Scientific Instruments

Suggested Spare Parts

Part No. Part Name Part Description

FTIR600 KBr Kit

Full Replacement KBr Spares Kit

W16K Potassium Bromide Sample Window 16mm diameter 0.5mm thick x4

W22K Potassium Bromide Lid/base Window 22mm diameter 1mm thick x2

SRR Silicon Rings for Lid and Base (Set of 4)

Part No. Part Name Part Description

22222 FTIR600 Sapphire Kit

Full Replacement Sapphire Spares Kit

W15TS Sapphire Sample Window 15mm diameter 0.3mm thick x4

W22S0.3 Sapphire Lid/Base Window 22mm diameter 0.3mm thick x2

SRR Silicon Rings for Lid and Base (Set of 4)

Part No. Part Name Part Description

FTIR600
CaF₂ Kit
Full Replacement CaF₂ Spares Kit

W16C Calcium Fluoride Sample Window 16mm diameter 0.5mm thick x4

W22C Calcium Fluoride Lid/base Window 22mm diameter 0.5mm thick x2

SRR Silicon Rings for Lid and Base (Set of 4)

Part No. Part Name Part Description

FTIR600 Glass
Windows Kit
Spare Windows for Lid, Base and samples

SRR Silicon Rings for Lid and Base (Set of 4)

ACCE Box of Glass for Windows / Sample: 22x0.17mm (x50); 16x0.17mm (x50); 22x0.3mm (x10)

info@linkam.co.uk www.linkam.co.uk